CF-1080 Roadbrute Combination Steel and Aluminum Flatbed Trailer

000

£

INU M

itner

P

UM

AF-1080 Premier All Aluminum Flatbed Trailer

RNAD

11

ABS

R

0

0

8

8

0

0

Wilson TRAILER



Since 1983 Wilson has produced the combo trailer, longer than any current manufacturer in North America. When Wilson introduced the combination steel and aluminum trailer, they ushered in a new era with significantly reduced trailer weights without diminished capacities.



The Roadbrute straight deck flatbed has played a prominent role in making the combination steel and aluminum flatbeds as popular as they are today. Our Roadbrute features outstanding weights, unbeatable capacities, and unprecedented durability at competitive prices.



の見たのないない		ALC: NO
C.C.S.S.		Ch Ch
N.	15 0	OV
/	NG D	大シア
And a start of the		30-
	* Dimensio	ns are nom

### **Roadbrute CF-1080**

#### 80,000 lb. Maximum Distributed Load

MAXIMUM CONCENTRATED LOAD IN POUNDS LENGTH OF TRAILER IN WHICH LOAD IS CONCENTRATED

	4 Feet		10 Feet		20 Feet	
Length	А	В	А	В	А	В
48 FT.	45,000	51,000	47,000	53,000	52,000	59,000
	20 430 kg	23 154 kg	21 338 kg	24 062 kg	23 608 kg	26 786 kg
53 FT.	39,000	45,000	41,000	47,000	46,000	50,000
	17 706 kg	20 430 kg	18 614 kg	21 338 kg	20 884 kg	22 700 kg

A) 49" Axle spacing set at 54-1/2" fixed tandem setting or 49" axle spacing slider set at 62-1/2" tandem setting. B) 10'-1" widespread set at 90-1/2" tandem setting

All concentrated loads are based on:

1) Load centered on trailer. 2) 30° king pin. 3) Load capacity of beams only. Floor material, crossmember spacing, axle capacity, tire capacity, etc. must be rated for the specific application of the trailer.

To determine capacity of the trailers with set-ahead suspensions, subtract the set-ahead distance from the trailer length and read the value corresponding to that length

Not all equipment shown is considered standard.

Wilson's Premier All Aluminum flatbed features a fulllength (non-spliced) main beam on trailers up to 48 feet long. This includes both the top and bottom flanges plus the web section. No splices occur at any point along the beams, which improves the curb appeal and the trailer's structural integrity. The web sections are robotically cut to make certain they are identical to each other, which in turn enhances the trailer's overall stability.



The Premier AF-1080 All Aluminum flatbed has a base weight of approximately 8,000 lbs. on a typical 48 ft. unit and a 23" main beam depth. The trailer features one-piece aluminum flanges and sections without any splices and its load capacity rating is among the highest in the industry.



#### Premier AF-1080

#### 80,000 lb. Maximum Distributed Load

MAXIMUM CONCENTRATED LOAD IN POUNDS LENGTH OF TRAILER IN WHICH LOAD IS CONCENTRATED

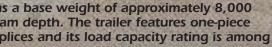
	4 Feet		10 Feet		20 Feet	
Length	А	В	А	В	А	В
48 FT.	43,000 19 522 kg	48,000 21 792 kg	47,000 21 338 kg	51,000 23 154 kg	53,000 24 062 kg	57,000 28 240 kg
53 FT.		43,000 19 522 kg		45,000 20 430 kg		52,000 23 608 kg

A) 49" Axle spacing set at 54-1/2" fixed tandem setting or 49" axle spacing slider set at 62-1/2" tandem setting B) 10'-1" widespread set at 90-1/2" tandem setting

All concentrated loads are based on:

1) Load centered on trailer. 2) 30" king pin. 3) Load capacity of beams only. Floor material, crossmember spacing, axle capacity, tire capacity, etc. must be rated for the specific application of the trailer. To determine capacity of the trailers with set-ahead suspensions, subtract the set-ahead distance from the trailer length and read the value corresponding to that length

Not all equipment shown is considered standard.



# FLATBED

Wilson Trailer has long been recognized to be one of the most innovative manufacturers in the flatbed industry. This rings true even more today with unique features designed to enhance the strength and longevity of the trailer, and to ultimately provide Wilson's customers with their best value. Exciting advancements have been made to the trailer's side rails, floors, coatings and king pin areas, plus Wilson has made dramatic progress towards weight reduction and corrosion resistance. Check out all the features and advantages setting Wilson Trailer apart from the rest, then call your Authorized Wilson Sales Representative to discuss how Wilson can help you with your hauling needs.

TJ Side Rail

New Side Rail-

ROADBRUTE

Wilson's newly patented aluminum side rail and securement design is fully supported, top and bottom, with a new TJ style aluminum crossbar design that increases the strength of the rail and crossbar connections.

The rail has an integrated double "L" winch track that reduces weight, adds strength, and allows winches and strap securement to slide easier.



A "Quick Tie" plate receiving rail, located in the outside rail and below floor level, allows wider loads to be secured at multiple locations along the rail and not be susceptible to mud, ice and gunk build-up. The large cutouts in the outside rail easily fit 4" wide winch straps.

The new aluminum side rail design receives a substantial amount of its strength from full height TJ aluminum crossbars fastened to each rail in three areas. The design provides unitized strength to the side rails, floor and crossbars, plus increases the side rail's securement capacities.



Wilson's corrosion resistant aluminum crossbars are much lighter than steel plus they will not rust or deteriorate. Compare that to the fast rustout tendency of hi-tensile steel - Aluminum crossbars are your best value!

C Style Side Rail

Wilson also offers a more traditional (C-style) side rail which allows the use of conventional stake pockets and pipe spools. The rail incorporates the integrated double "L" sliding winch track and utilizes the same TJ style crossbar.

### 5 Year Warranty on Main Beam



"It would be difficult to find a manufacturer doing more to combat the destructive effects of corrosion on flatbed trailers than Wilson Trailer."

Rock chips and the corrosive chemicals used on today's roadways can have an unsightly and devastating effect on steel components that can shorten a trailer's life and reduce its value. That



is why Wilson Trailer has taken industry leading steps to fight corrosion. Wilson shot blasts all steel components, followed by a chemical rinse, then paints on an anticorrosive metal treatment called Corsol<sup>®</sup>. The result is an attractive flat black color that can be left as the standard final finish or it can be top coated with the color of your choice. Corsol is a copolymer that molecularly bonds to the metal surface to prevent corrosion from blistering, peeling and undercutting the surface. To prevent any galvanic corrosion between dissimilar metals, Wilson also places a copolymer material between the aluminum and steel trailer components.

# **Aluminum Components Fight Corrosion**

Wilson Trailer continues the battle against corrosion by making use of as many long lasting, lightweight aluminum components as possible. Aluminum's natural ability to resist corrosion means rusting issues will not compromise the component's strength; it will remain strong and durable. Aluminum is also much lighter than steel without sacrificing load capacity which means you will be able to haul more payload with confidence.





Aluminum landing gear braces are lighter than steel and withstand the beating from rocks and road debris.

provide greater beam stabilization.



The main beams of the Roadbrute and Premier are manufactured with a crowned "mirror image" of each other. This precision cut camber or "arch" removes the possibility of high or low beams on a Wilson trailer.

Automatic welding of the top and bottom flange on both sides of the beam to the web section produces an optimum weld penetration. The result is a unified one-piece flange and web design – No Splices and no potential for "section joint" cracking.

The main beams are made using one-piece, no-splice beams, which eliminates the weak spots that can invite beam and weld cracking.



The **King Pin** area is coated inside and out with Corsol to seriously reduce corrosion in this critical area. The design is also void of any corrosion harboring tubes plus it makes use of the full-width aluminum crossbars which add strength while reducing the trailer's overall weight.



Wilson's aluminum crossbar clips are attached to the main beams and the crossbars using corrosion resistant stainless steel fasteners. A copolymer material is also placed between the aluminum clip and steel beam to insulate the two dissimilar metals. Couple this concept with the insulating

properties of the Corsol metal coating and the result is your best defense against electrolysis.

# FLATBED AL UWILSON TRALLER MODERLY MO





ROADBRUTE

The floors of the Roadbrute and Premier are made of 1-3/8" thick extruded aluminum flooring material with apitong nailer strips, both running the full length of the trailer without any splices. This makes the trailer very stable and successfully reduces side sway.

Support legs are positioned directly under the extrusion ridges to provide a greater foundation for Wilson's aluminum floor plank.

Wilson's floors are fastened to every aluminum crossbar using two 5/16" grade 8 screws. The use of double screws and full-length flooring material gives the Roadbrute and the Premier outstanding floor capacity and floor life.

Available on Roadbrute and Premier **QUICK TIE PLATE FLOOR PLANK EXTRUSIONS** models with TJ and C Style rails.

Utilize more floor space for multi-directional securement with Wilson's optional aluminum floor plank extrusions. As shown in the cross section above, the full length extrusions accept the same quick tie plate securement system as our patented side rails. The extrusions can take the place of the wood nailers in combinations of two, four or six and are actually lighter than apitong nailers. For reinforced strength, the openings for the quick tie plates are located directly above the trailer crossbars, giving you reliable securement locations every 18 inches\* along the entire length of the trailer!

\*Quick Tie plate openings are determined by crossbar spacing. Optional 12" and 15" crossbar spacings are also available



Roadbrute and Premier flatbeds are standard with an extruded aluminum rear end with aluminum R.I.G. (Steel R.I.G. is optional on the Roadbrute.)



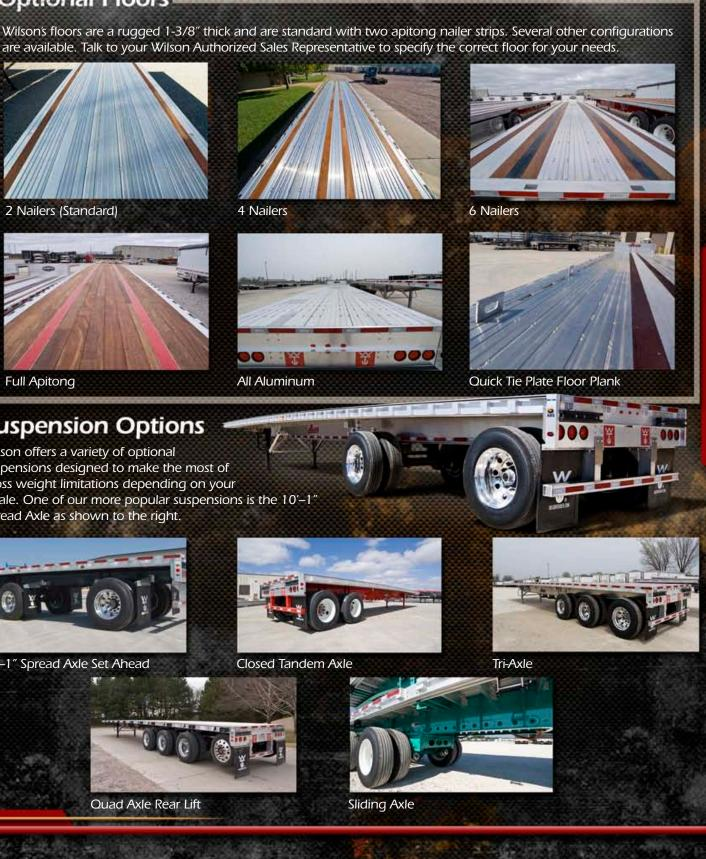
Internally grounded Grote Ultra Blue sealed wiring harness carries a 10 year warranty. All lights are LED.



Wilson's redesigned front end has a cleaner, lower profile with gladhand and electrical hookups mounted on a removable access plate

#### Optional Floors

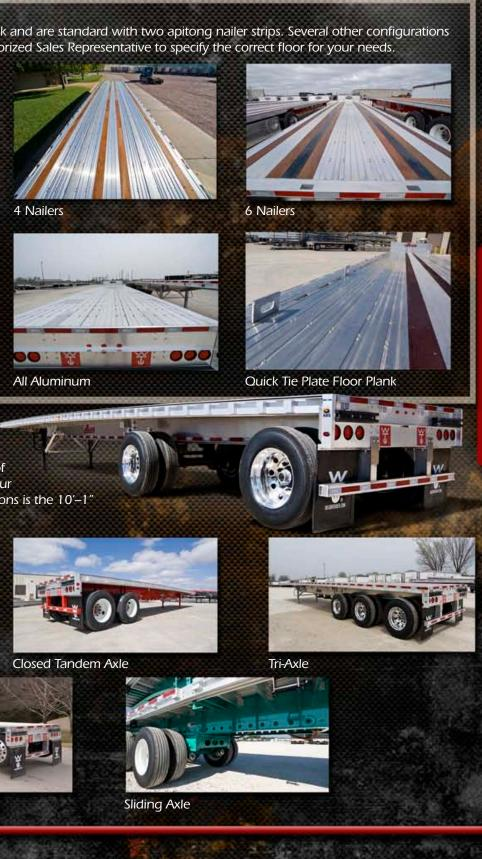




2 Nailers (Standard)

FLATBED





Full Apitong

### Suspension Options

Wilson offers a variety of optional suspensions designed to make the most of gross weight limitations depending on your locale. One of our more popular suspensions is the 10'-1 Spread Axle as shown to the right.



10'-1" Spread Axle Set Ahead





**Quad Axle Rear Lift** 



# ROADBRUTE ALUMINUM

## **Side Rail Options**

Besides offering two distinct and PATENTED side rails, Wilson provides some additional ways for you to equip your trailer. For instance, double pipe spools can be added for extra securement options and rub rail strength, and instead of the standard offset stake pocket placement, a center position can be selected, or the rail can be specifically made without stake pockets to help eliminate moisture that would otherwise come through the stake pocket openings.











Permanent 3 Bar Winch



Sliding Flat Hook & Chain Hook





Winch Hook & J Style Rope Hook







## **Miscellaneous Options**





Double Pipe Spools

Oval MicroNova® (Std)

**Light Options** 



MicroNova® with Chrome Flange



Clear MicroNova®

® MicroNova is a trademark of Grote Industries.



Dot Micro Nova

Recessed Center Turn LED

Center Turn LED



TJ Side Rail Without Pockets

2" Clearance LED



Caution Wide Turns Center Turn



Crossbar Mount Center Turn Hanger

**Bulkheads** 

Landing Gear Gladhand Hookups









W





Sliding Winch Hook



In-Rail Chain Tie Down



Spare Tire Carrier



12" Crossbar spacing for Coil Pkg.



Tire Inflation System







Sioux City, IA 51106 800-798-2002 • Fax 712-252-6510 www.wilsontrailer.com • Email: sales@wilsontrailer.com